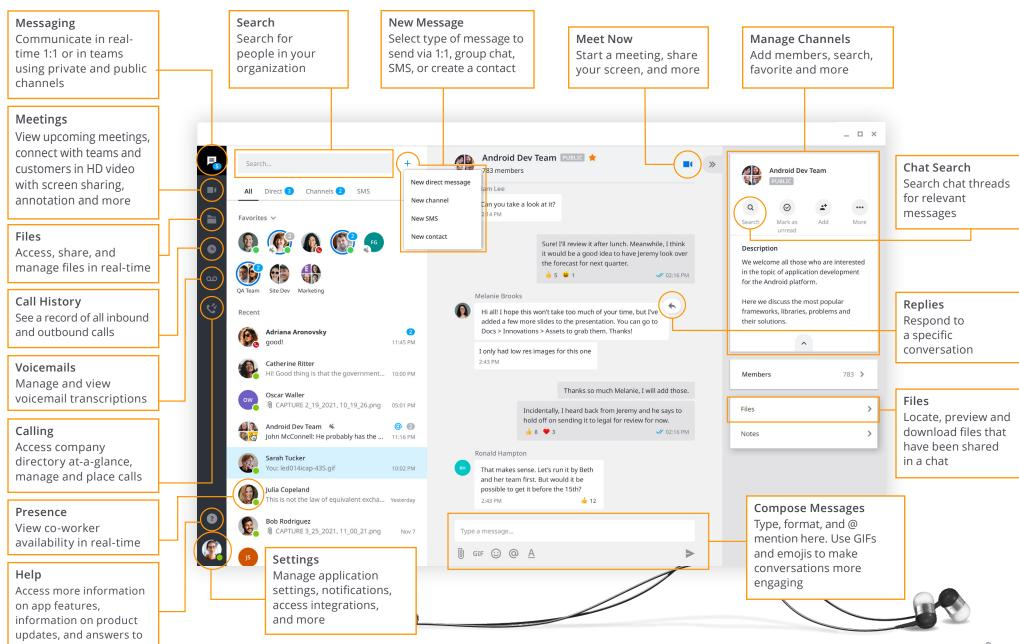


Elevate® Quick Start Guide

common questions.

New to Elevate? Read this guide to learn the basics.



Installation

Elevate makes it easier than ever for you to work from wherever. For the best experience, utilize Chrome or download the desktop and mobile applications.





Scan the QR code or download from the iOS or Android Store.

Sign In

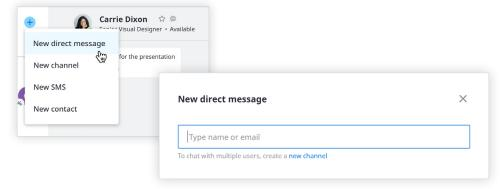
Log in to the desktop and mobile applications using your work email address and Elevate password.



Messaging

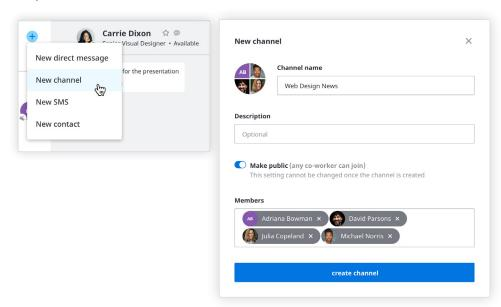
Start a chat

Connect with co-workers in real-time. Select + to ...create a new direct message. A direct message is a chat with a single person. Type the name or email of the individual, write your message, select



Create a new channel:

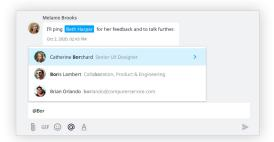
A channel is a group discussion—this can be dedicated to a department, specific project, etc. Type in Channel name, add a description, choose if you want the channel to be public or private, and add members.



Create a new SMS

Select + to create a new SMS message. An SMS is a text message sent to a mobile phone number. Type in the 10 digit mobile number or search contacts and click "start conversation"



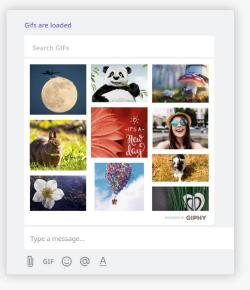


Use @ mentions

To get someone's attention in a channel, select @, then type their name or select them from a list that appears. You can @ mention multiple people at once.

Add emojis and GIFs to chat

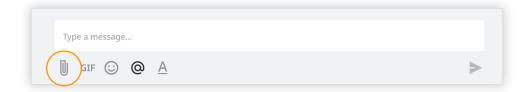
Have fun with co-workers by adding emojis and GIFs to chats. Select the for emojis or GIF to add a GIF.



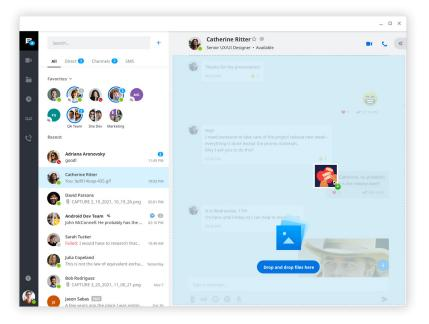
Messaging

Easily share files to collaborate with colleagues in real-time.

From a direct chat or channel, select to upload an attachment into your message

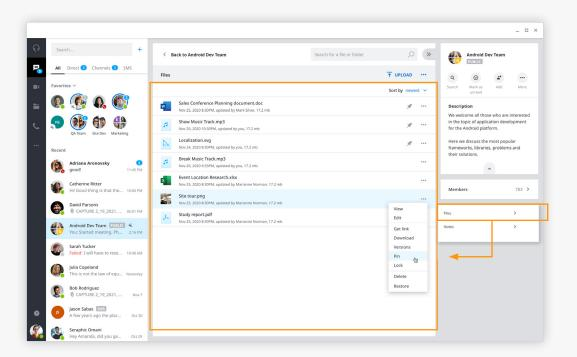


Drag and drop documents from your desktop directly into any message.




Filter files

Use the Files filter to locate, preview and download files that have been shared in a chat.



Meetings

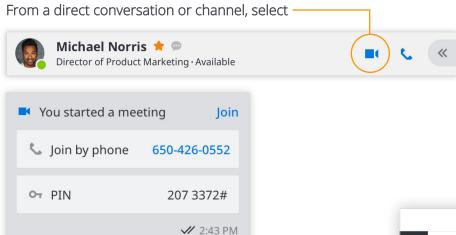
Meet face-to-face in HD video with anyone, from anywhere.



Meetings

Meet face-to-face in HD video with anyone, from anywhere.

Start a Meeting



From the meeting tab, you can:

Select "Start my meeting" or join a meeting

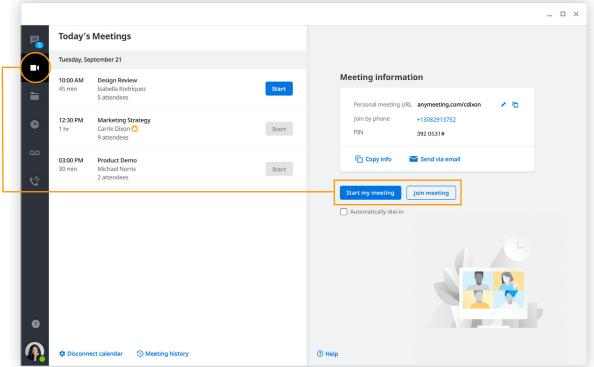
Integrate your Outlook or Google calendar so you can easily start and schedule meetings directly from your work calendar.



Your administrator will need to enable this. **Learn more here**

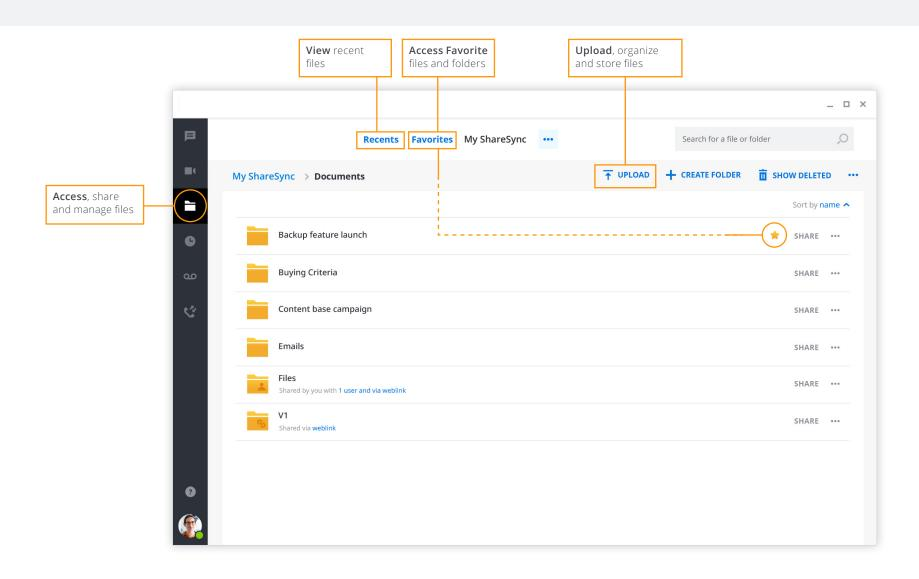


Download the **Elevate Chrome Extension** to start and schedule meetings from your Google calendar, and click-to-call from your Chrome browser.



Files

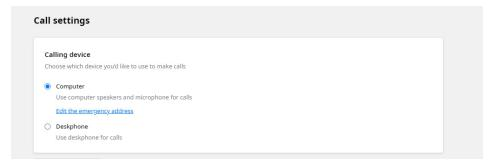
For a better collaboration experience, use ShareSync to access, manage, store and share files safely and securely with anyone inside or outside your organization.



Calling

Place, receive and manage calls in two ways:

- Computer: Use computer speakers and microphone for calls (can use Bluetooth headset or headphones)
- Deskphone: Use hardware (desk phone) for calls

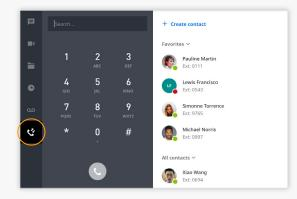


Calling features vary based on calling mode.

FEATURE/ APP MODE	PLACE A CALL	RECEIVE A CALL	3-WAY CALLING	MUTE/ UNMUTE	HOLD	DTMF	CALL FLIP	CALL PARK	TRANSFER	END CALL
Computer	•	•	•	•	•	•	•	•	•	•
Desk- phone	•	Desk Phone		Desk Phone	Desk Phone	Desk Phone	•	•	•	•

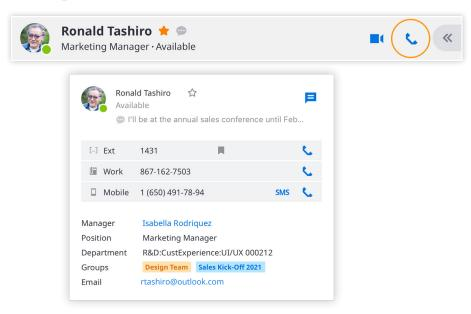
Place calls and view contacts

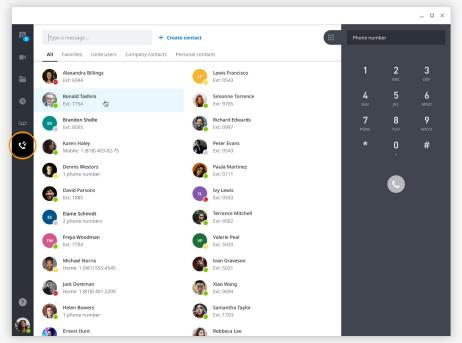
Place calls to internal and external contacts, search and view company contacts at-a-glance, and switch between pre-defined filters to manage calls.



Place calls from chat

Select \(\script{\chi}\) to call someone from a 1:1 chat or from a contact card

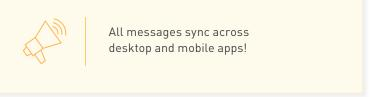




Mobile App

Take your work with you, wherever you go

Call, chat, meet and collaborate from your mobile device with the Elevate mobile application.



Contact sync

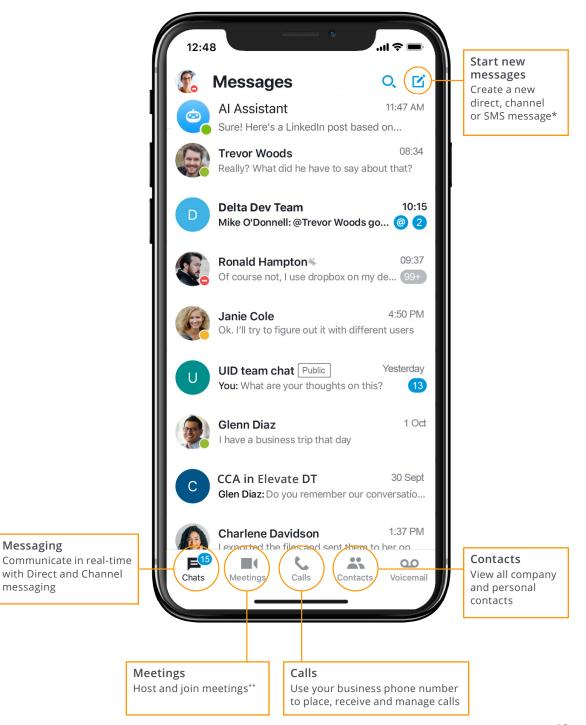
Sync contacts from your personal device to your Elevate desktop and mobile applications.



Messaging

messaging

with Direct and Channel



^{*}Business SMS must be enabled by admin. Business SMS is only available in North America.

Meetings Using the Mobile App

Host and join meetings from wherever you go. Your meeting schedule and information sync across mobile and desktop applications allowing you to collaborate from anywhere

